Creating a Zoom Account and Scheduling a Meeting

iCON Digital Health Literacy, 2021





Supported by the Province of British Columbia



Faculty of Medicine



THE UNIVERSITY OF BRITISH COLUMBIA

Department of Emergency Medicine

Acknowledgements

This digital health literacy curriculum was developed by The University of British Columbia's interCultural Online health Network (iCON).

iCON is supported by the B.C. Ministry of Health's *Patients as Partners* initiative.

iCON has been working with multicultural communities for over 10 years.

iCON helps people with chronic disease self-management.

iCON also helps people develop digital literacy in order to access, assess, and use health resources online.







THE UNIVERSITY OF BRITISH COLUMBIA

Department of Emergency Medicine Faculty of Medicine

Thank you to the BC Ministry of Health Patients as Partners Initiative for their support.


Webinar Outline:

- Creating a Zoom Account
- Creating a Zoom Meeting Now
- Scheduling a Meeting for Later
- Summary






Creating a Zoom Account








Benefits of Creating a Zoom Account

While you don't need a Zoom account to join a meeting, creating an account allows you to:

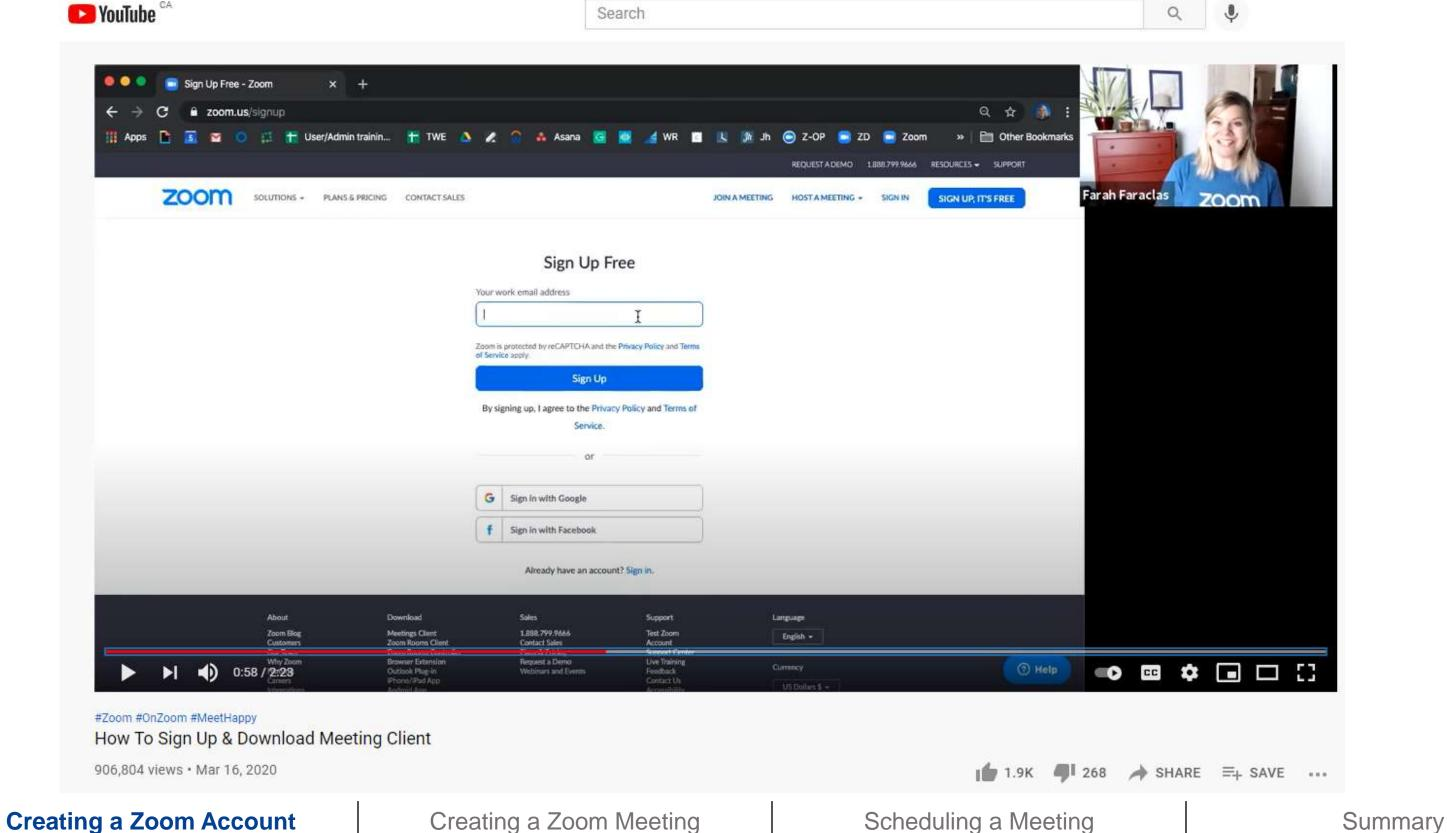
- Create your own meeting link
- Schedule your own meeting for a later date and time
- Keep track of your past and upcoming meetings

This can be very helpful for health management, such as individuals setting up a meeting with their caregiver to discuss health management goals.



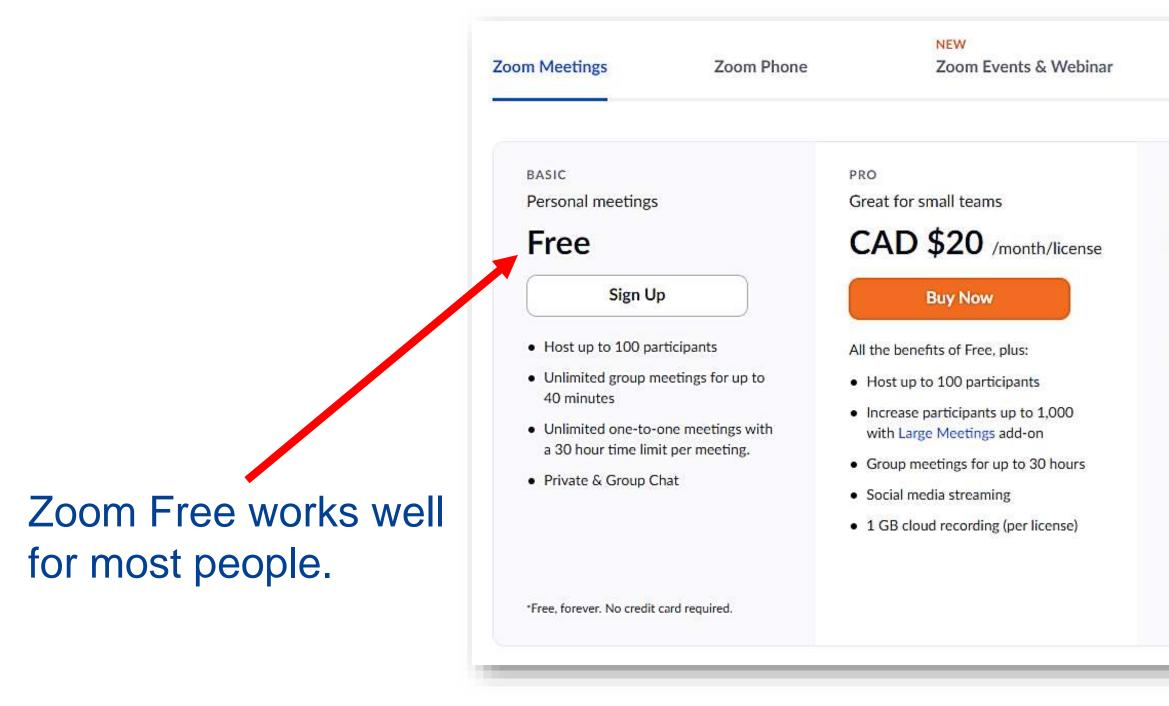
Video: Sign Up and Download Meeting Client

Search



Q

Choose an account type or plan.



Scheduling a Meeting

Zoom Rooms

Zoom United



BUSINESS

Small businesses

CAD \$27 /month/license

Buy Now

All the benefits of Pro, plus:

- Host up to 300 participants
- Increase participants up to 1,000 with Large Meetings add-on
- Single sign-on
- Recording transcripts
- Managed domains
- Company branding

ENTERPRISE

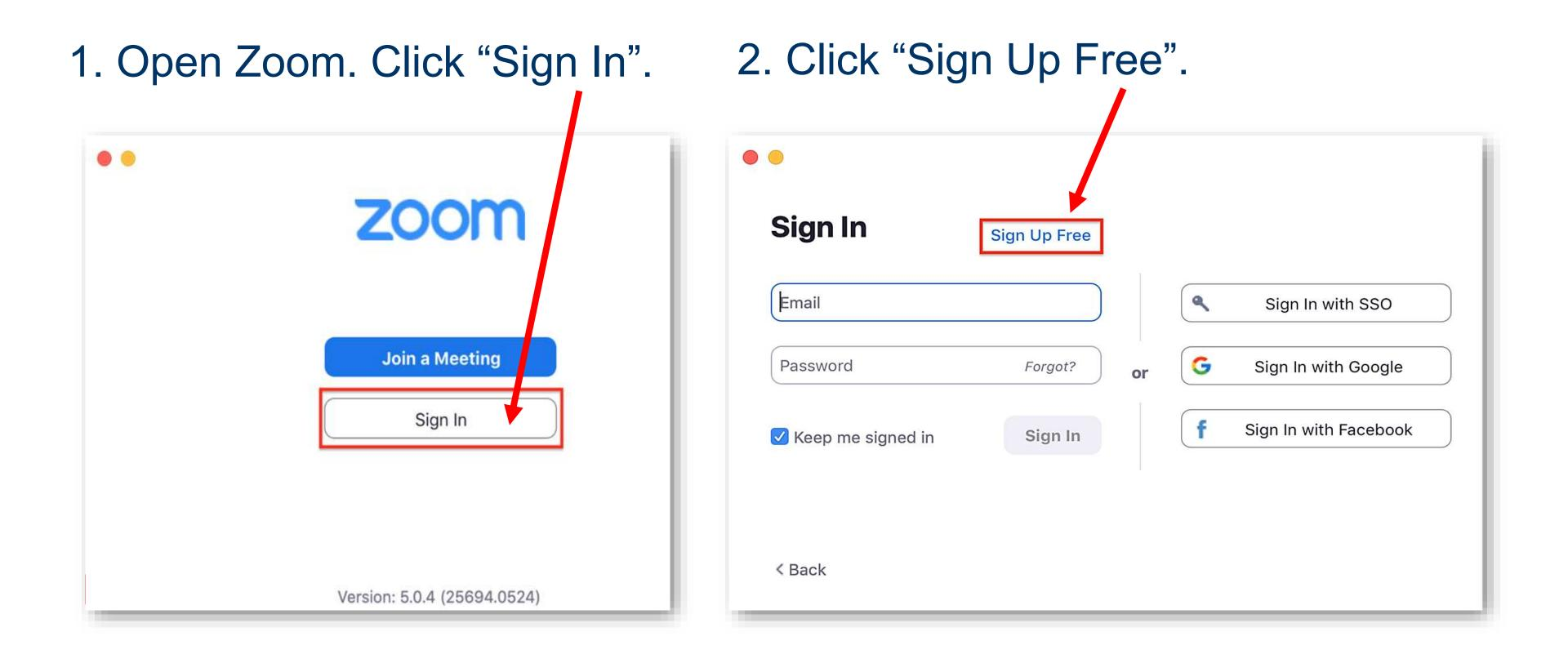
Large Enterprise-Ready

CAD \$26.59 /month/license

Contact Sales

All the benefits of Business, plus:

- Host up to 500 Participants
- Unlimited cloud storage
- Recording transcripts



3. Enter a date of birth, then click "Continue".

zoom

SOLUTIONS -

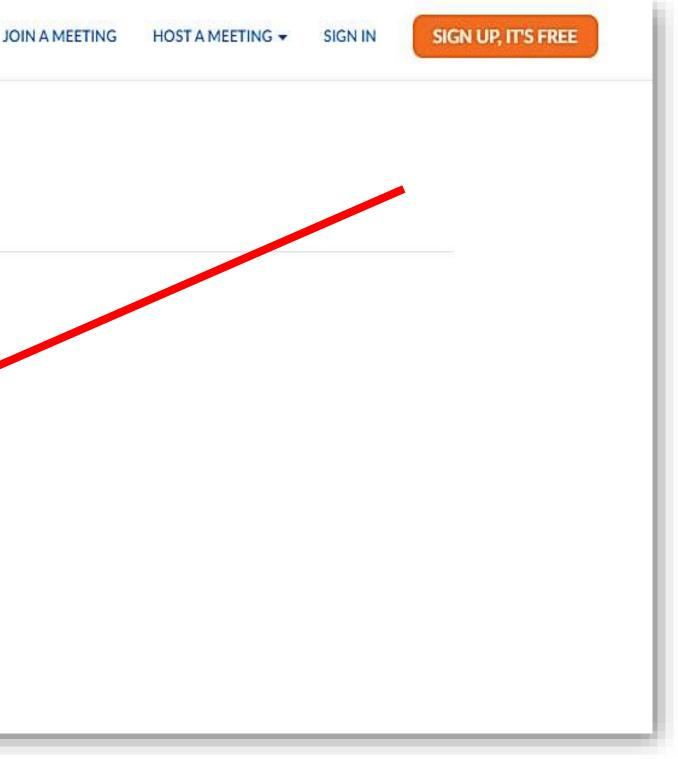
PLANS & PRICING

CONTACT SALES

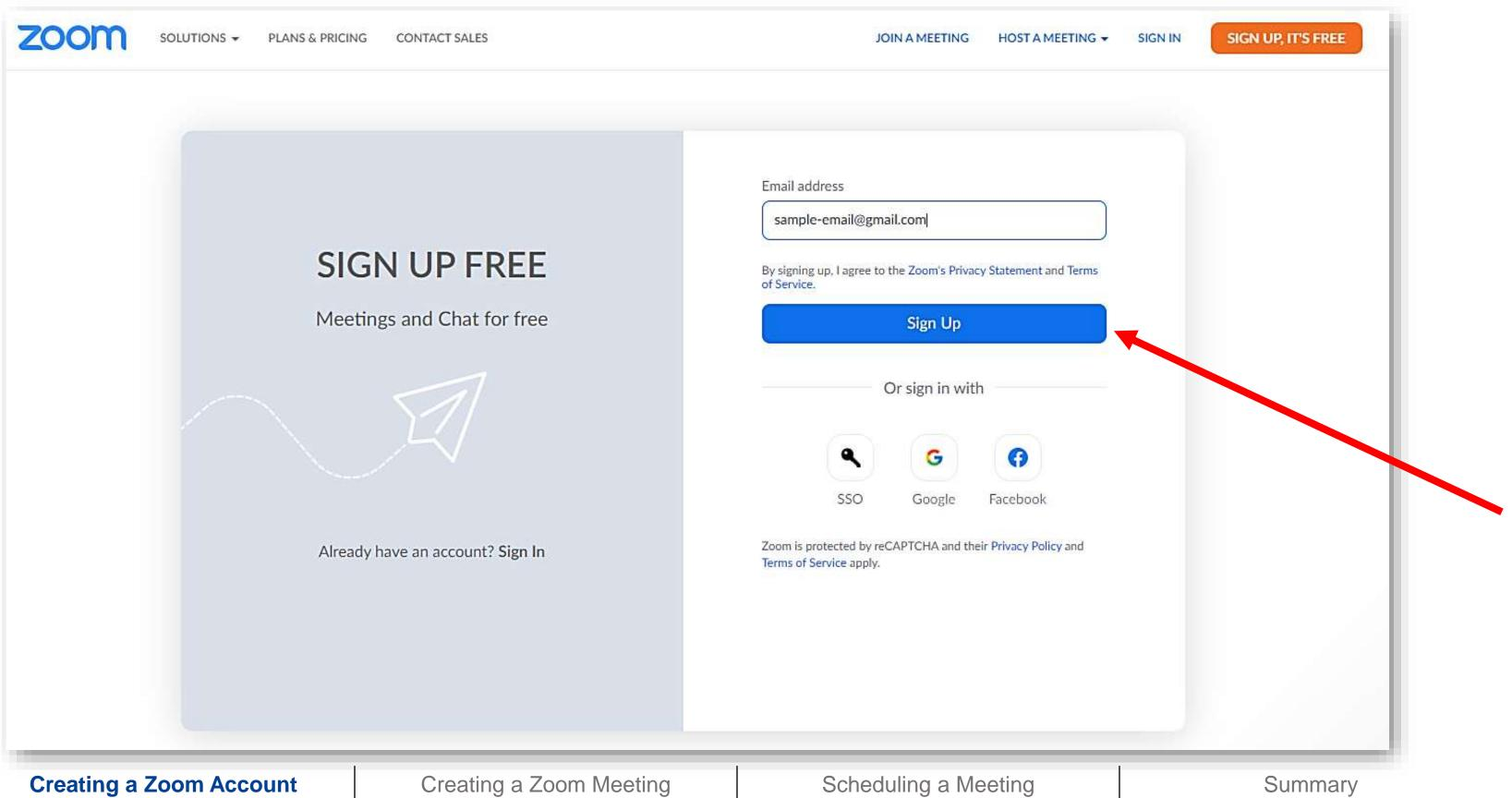
Verification

For verification, please confirm your date of birth.

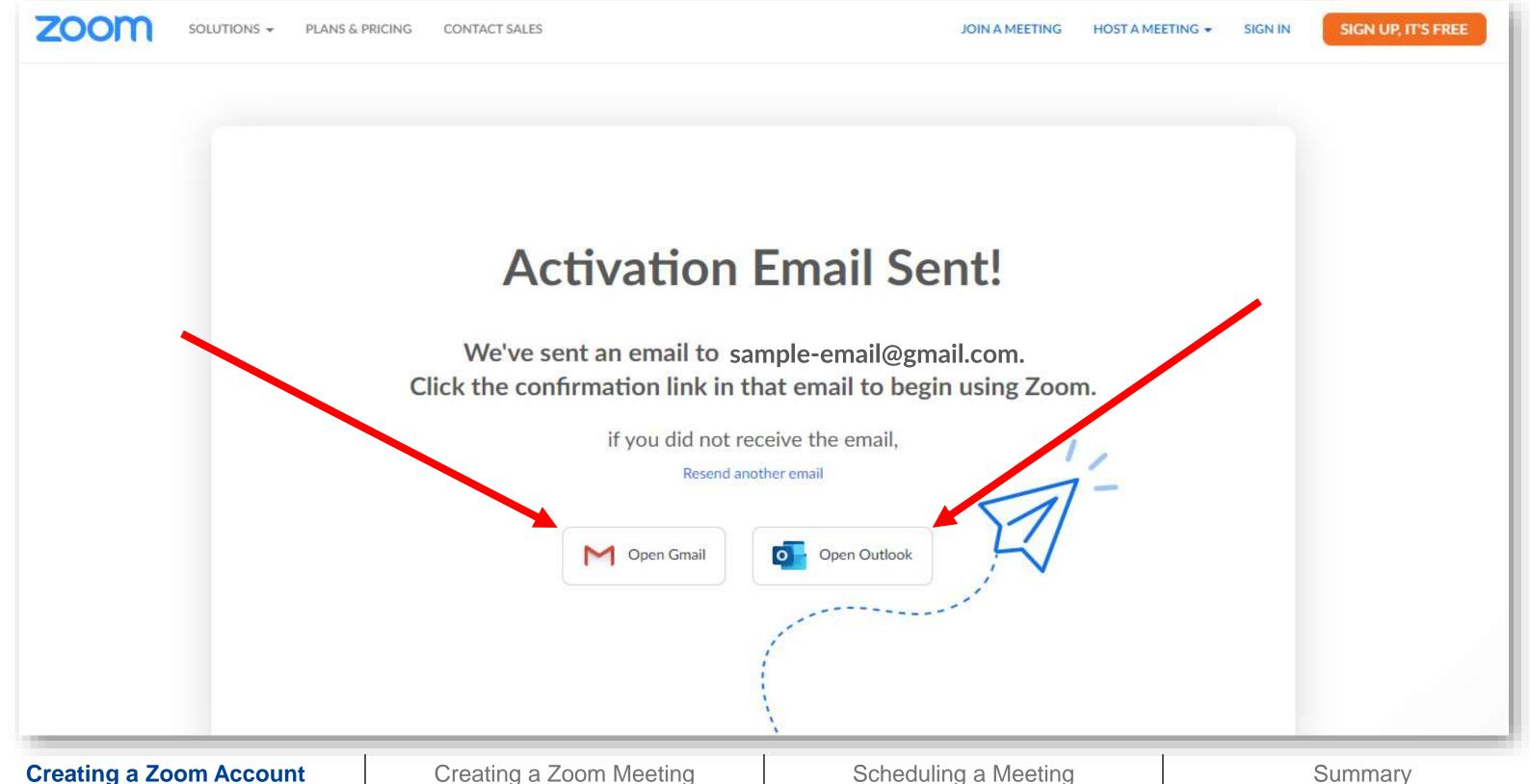
Jan	
Feb	Continue
Mar	
Apr	iis data will not be stored
May	
Jun	
July	



4. Enter an Email Address, then click "Sign Up".



5. A confirmation email will be sent to you. Click "Open Gmail" or "Open Outlook", depending on your Email service.



6. Your Email service will open in a new tab. Click "Sign in".

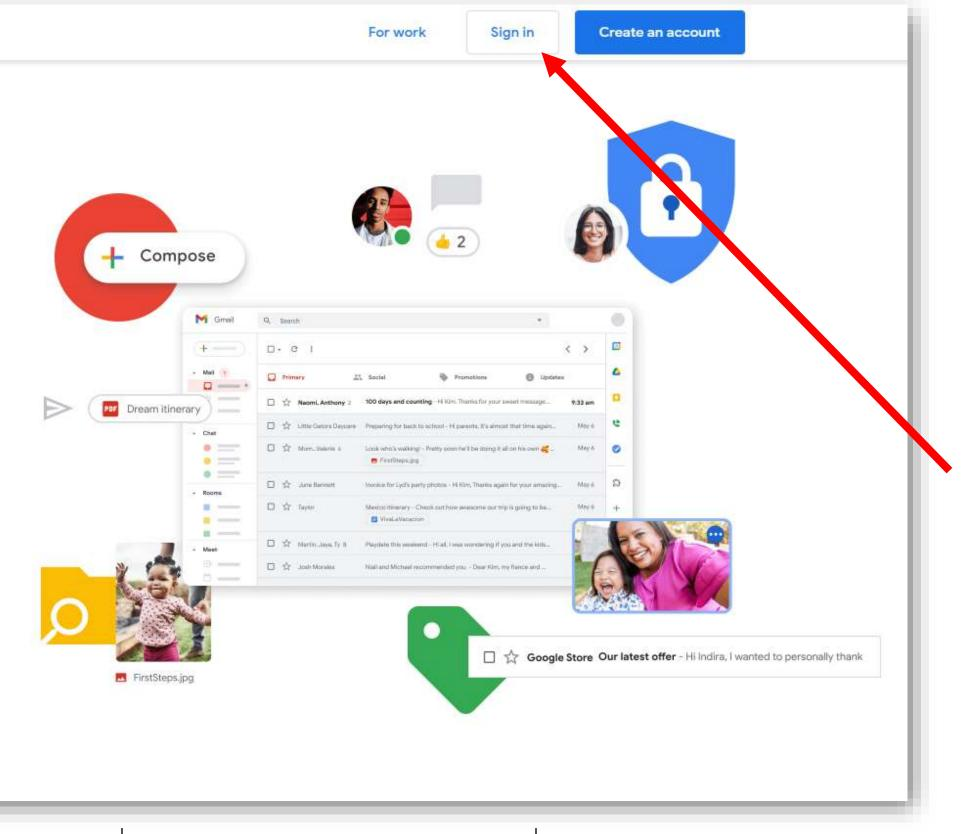


Secure, smart, and easy to use email

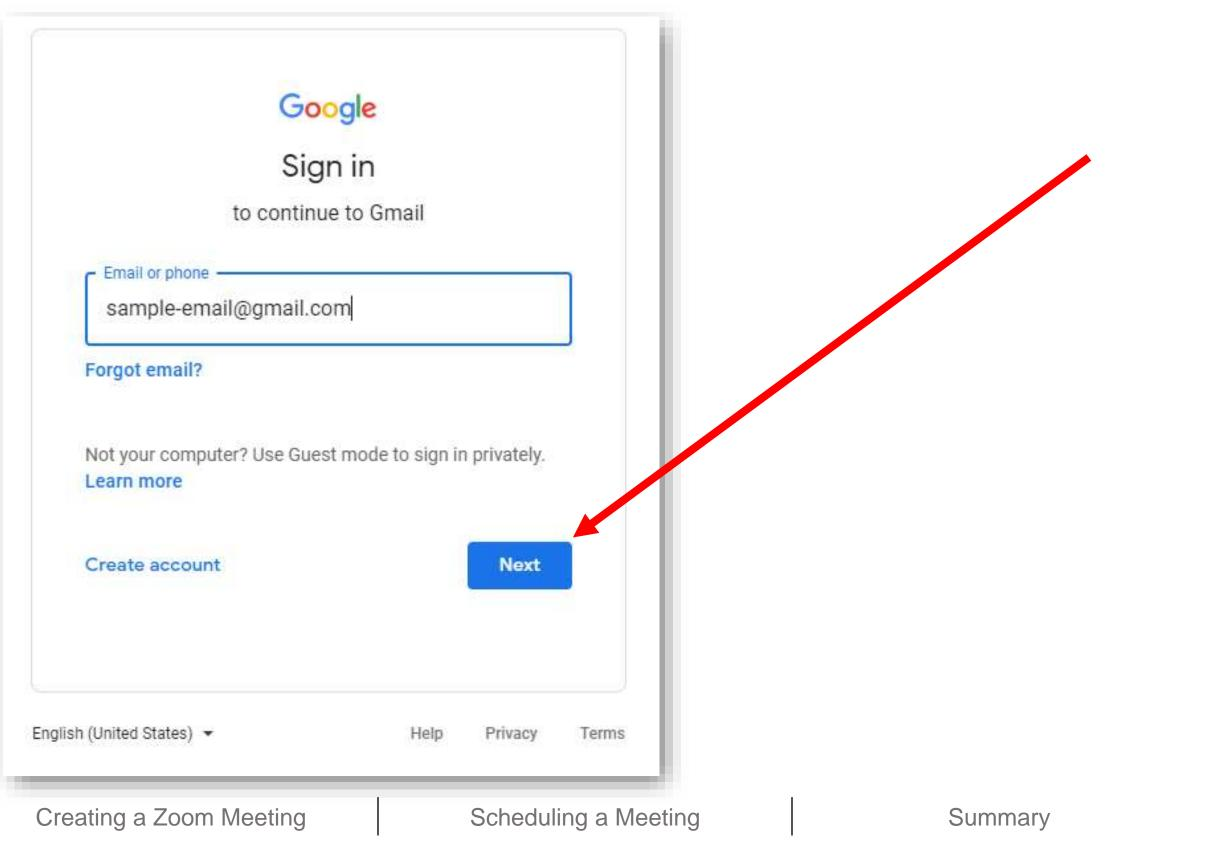
Get more done with Gmail. Now integrated with Google Chat, Google Meet, and more, all in one place.

Create an account

For work

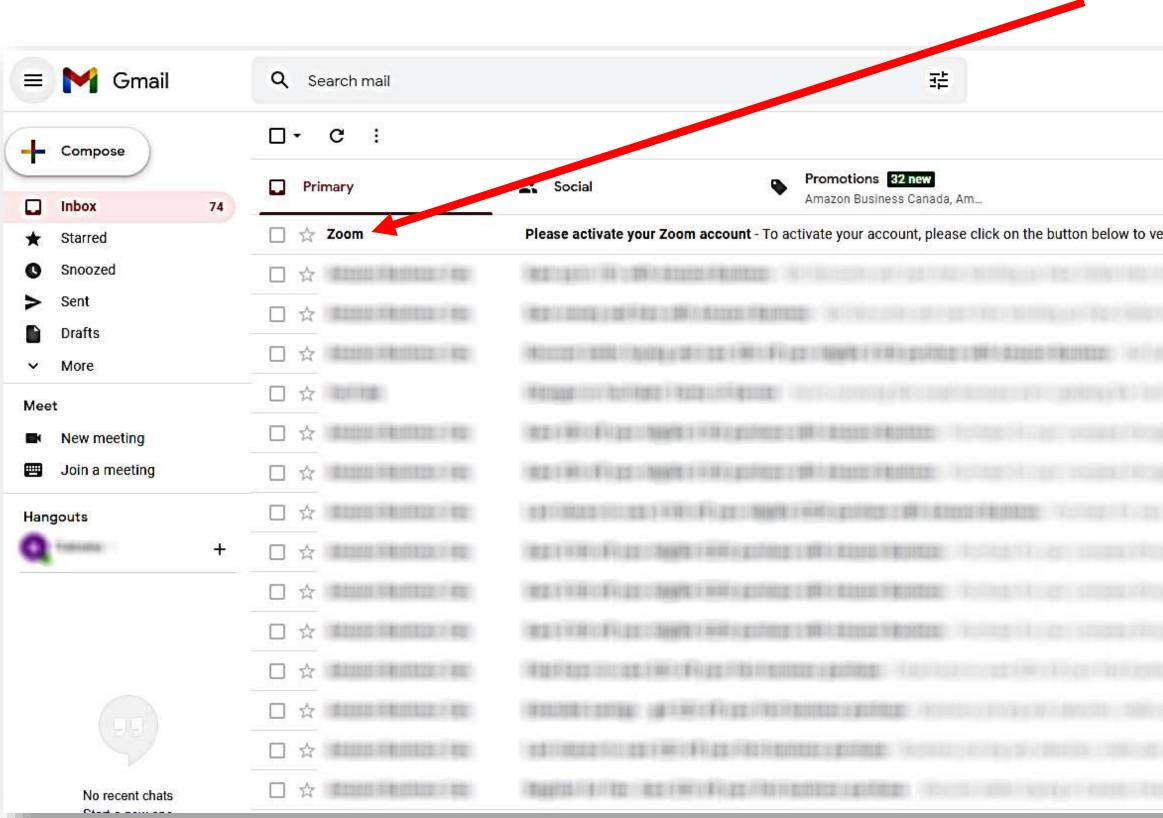


7. Sign in to your Email. Type your Email Address, then click "Next" to enter your password.



Creating a Zoom Account

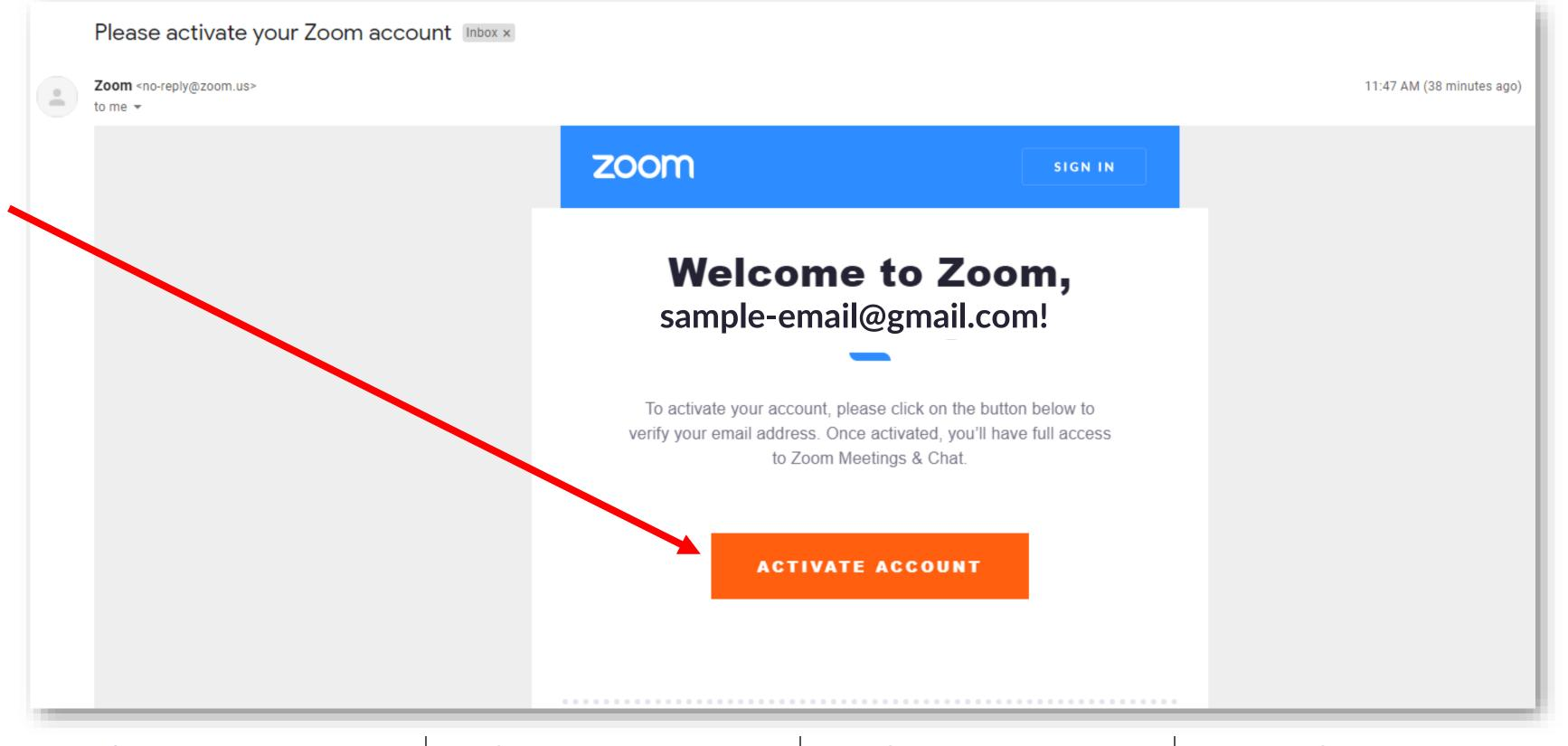
8. Click the Zoom activation email that you just received.



Creating a Zoom Account

	0	۵
1-50 of 94	< >	
verify your email address. Zoom Logo Sign In Welcome to Zoom, diabetescoach8@gma	ă.	11:47 AM
enny your email address. 200m 20go sign in Welcome to 200m, diabetescoacho@gina	111	Jul 22
		Jun 3
		May 25
		May 21
		May 11
		May 4
		Apr 5
		Mar 30
		Mar 26
		Mar 22
		Mar 9
		Mar 4
		Feb 26
		Feb 22

9. Click "Activate Account".

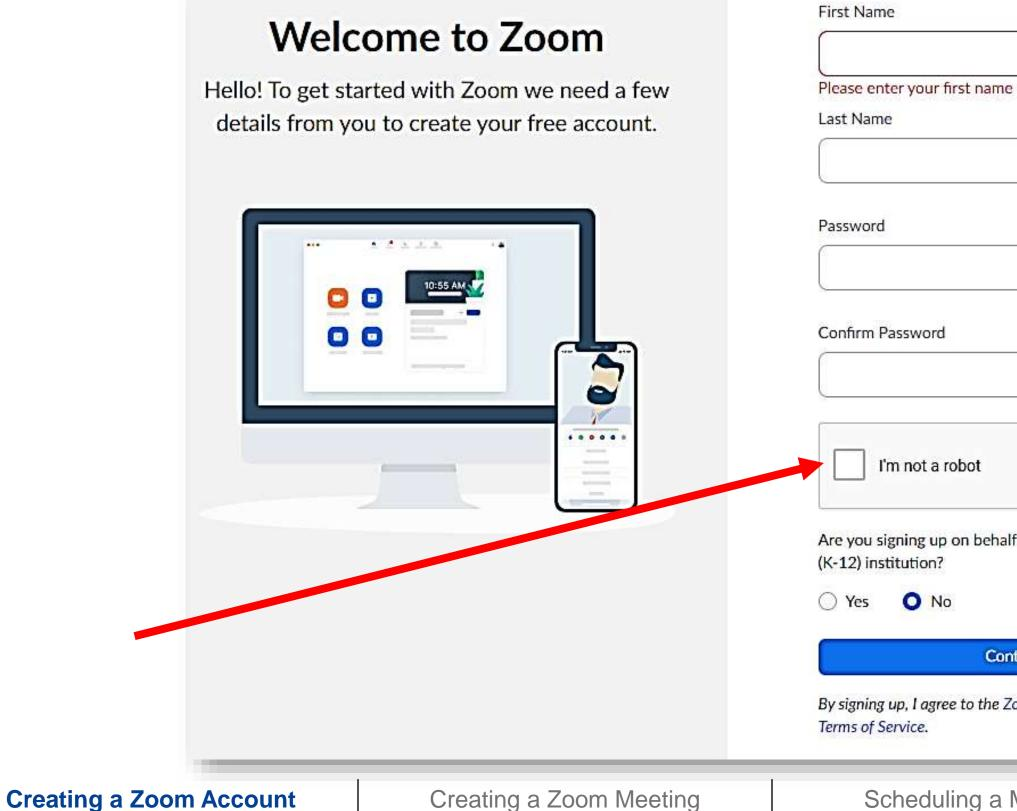


Creating a Zoom Account

Creating a Zoom Meeting

Scheduling a Meeting

10. Enter your first and last name, create a password, click "I'm not a robot", and then click "Continue".



2	
reCAPTCHA Privacy - Terms	ny
ntinue Zoom's Privacy Statement <mark>a</mark>	nd
Meeting	Summary

Your password is a secret. Do not give your password to anyone.

Welcome to Zoom

Hello! To get started with Zoom we need a few details from you to create your free account.



Please	enter your first name	
Last N		
		N
)
Passwo	ord	
		1
2		
Confirr	m Password	
		1
_		
	I'm not a robot	
	Privacy - Terms	
	a stanta a contra da serie a serie a serie da se	
	u signing up on behalf of a primary or secondary institution?	
(,, 12)		
O Yes	s O No	
<u> </u>		
	Continue	

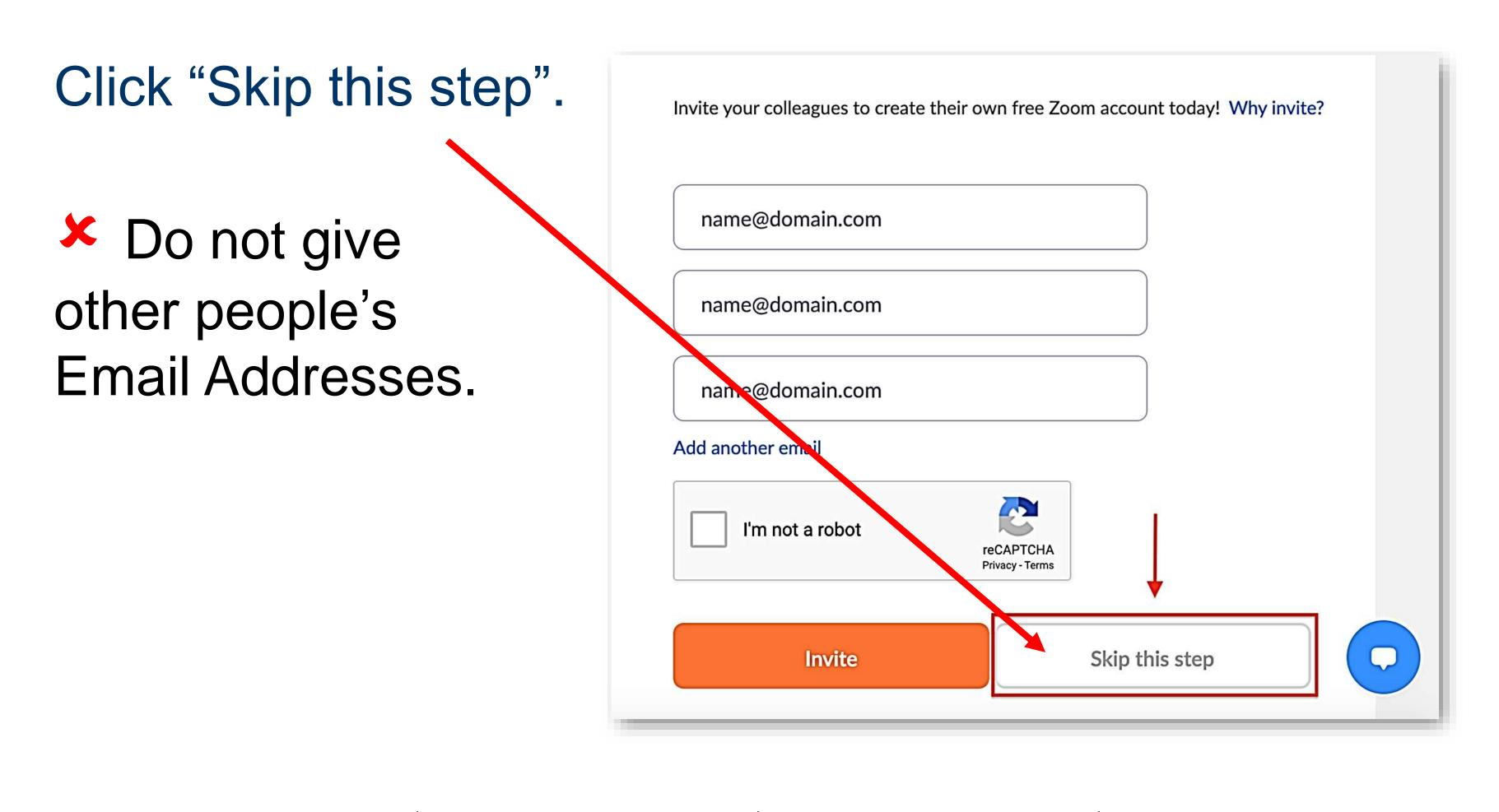
Creating a Zoom Account

Creating a Zoom Meeting

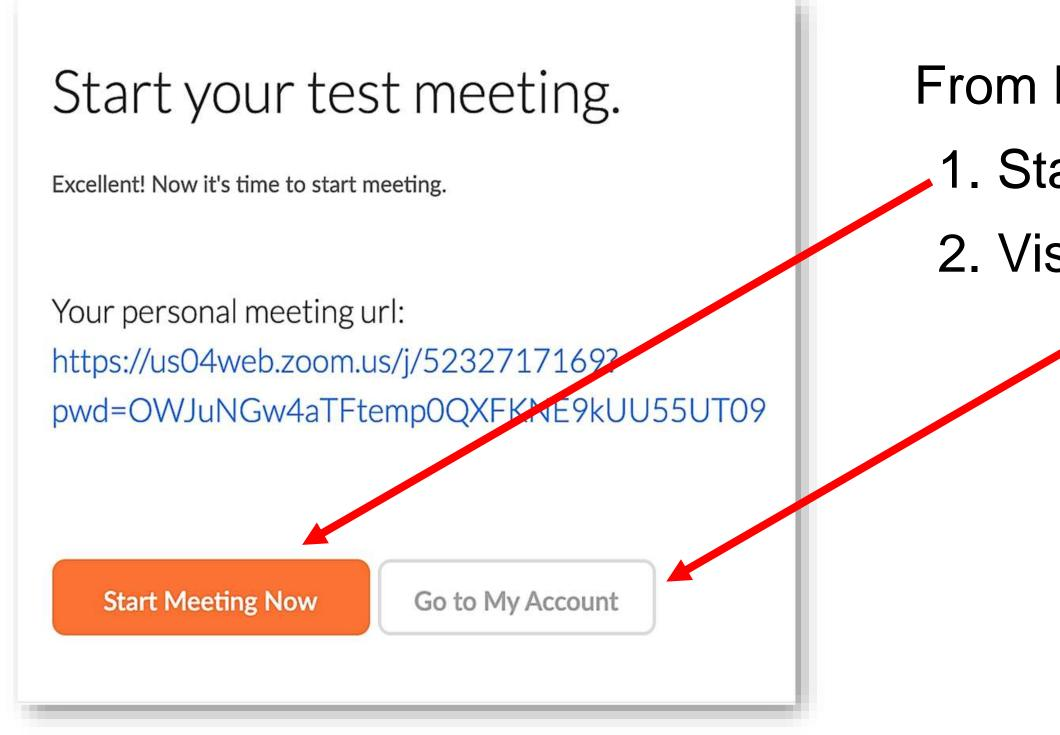
Scheduling a Meeting

Tips for remembering your password:

- Write it down and store it in a safe lacksquarelocation
- If applicable, store it in your phone using the Notes app
- If neither are possible, share it with \bullet ONLY one trusted person (e.g. a spouse or a child)



Your Zoom Account is now set up!



From here you may: 1. Start a meeting immediately 2. Visit your account

Download

Download and install Zoom \bullet

Creating a Zoom Account

Download and install Zoom \bullet

Download

•	Choose a Zoom	plan

Free		1
	Sign Up	
		_

- Download and install Zoom lacksquare
- Choose a Zoom plan \bullet
- Fill out the form to s \bullet

Free	
Sign	Up
	Email address
ign up	By signing up, I agree to the Zoom's Privacy Statement and Terms of Service.
	Sign Up

Download

Free

Sign Up

Email address

of Service.

Download

By signing up, I agree to the Zoom's Privacy Statement and Terms

Sign Up

- Download and install Zoom
- Choose a Zoom plan \bullet
- Fill out the form to sign up ullet
- Activate the account from your email ulletM Open Gmail



Download

By signing up, I agree to the Zoom's Privacy Statement and Terms

Sign Up

- Download and install Zoom
- Choose a Zoom plan ${\color{black}\bullet}$
- Fill out the form to sign up ullet
- Activate the account from your email \bullet M Open Gmail
- Add your information to your account details (not private details)

Free

Sign Up

Email address

of Service.



ACTIVATE ACCOUNT

First Name

Please enter your first name

Last Name

Download

By signing up, I agree to the Zoom's Privacy Statement and Terms

Sign Up

- Download and install Zoom
- Choose a Zoom plan
- Fill out the form to sign up ullet
- Activate the account from your email \bullet M Open Gmail
- Add your information to your account details (not private details) lacksquare

Free

Sign Up

Email address

of Service.

You are ready to start a meeting! ullet

Creating a Zoom Account



ACTIVATE ACCOUNT

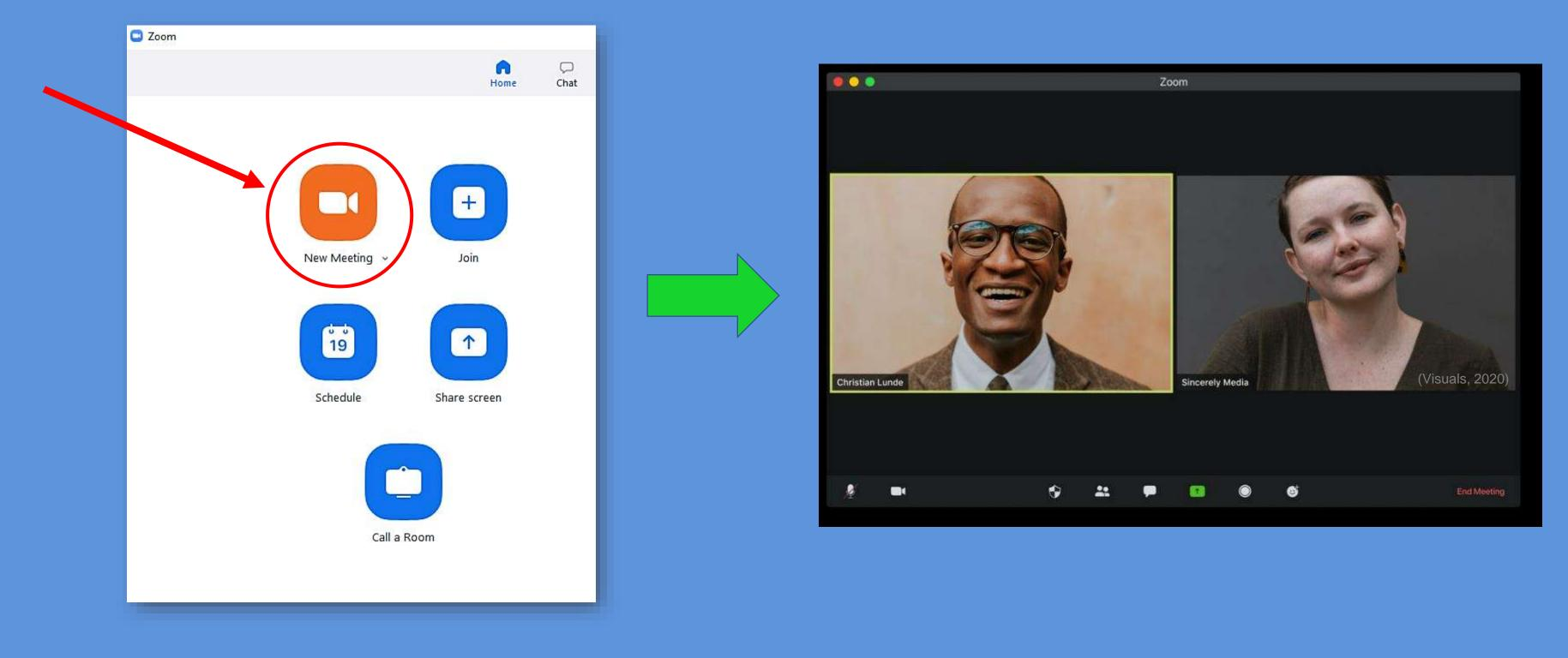


Please enter your first name

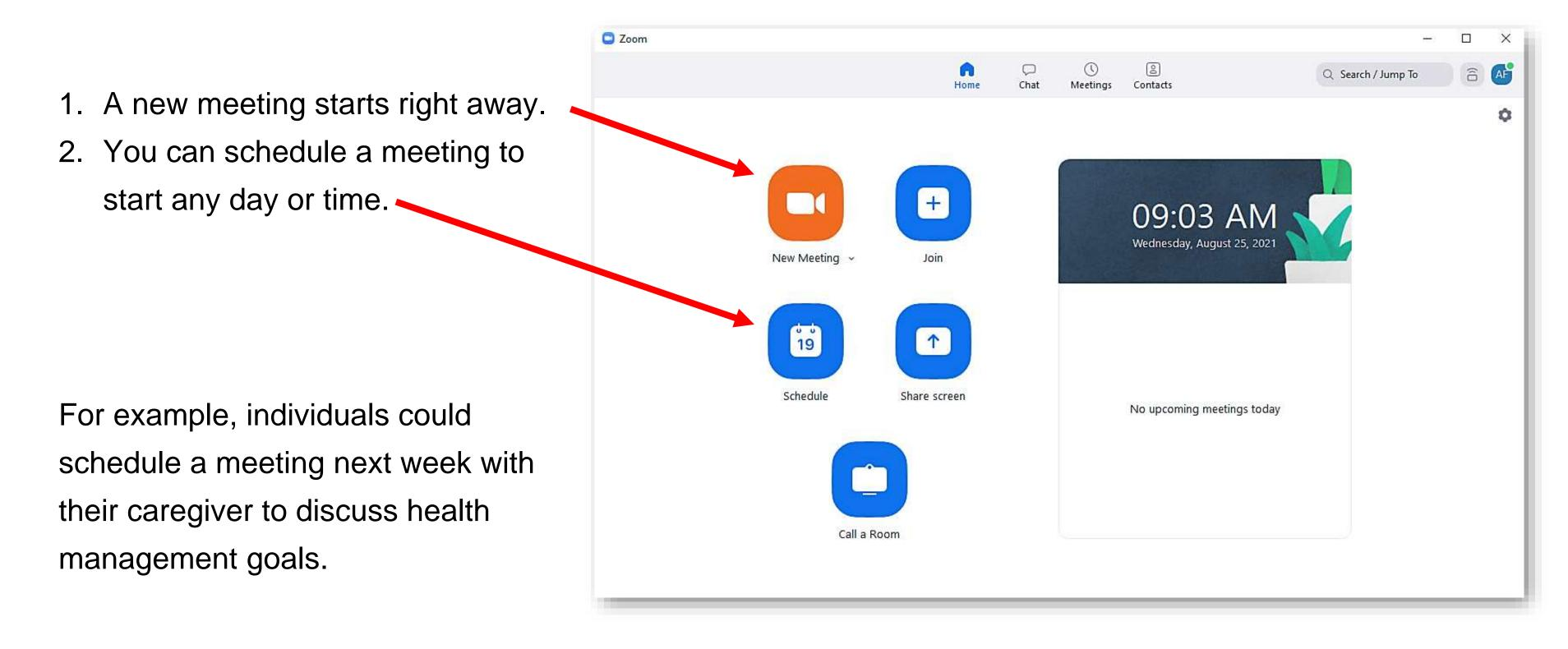
Last Name



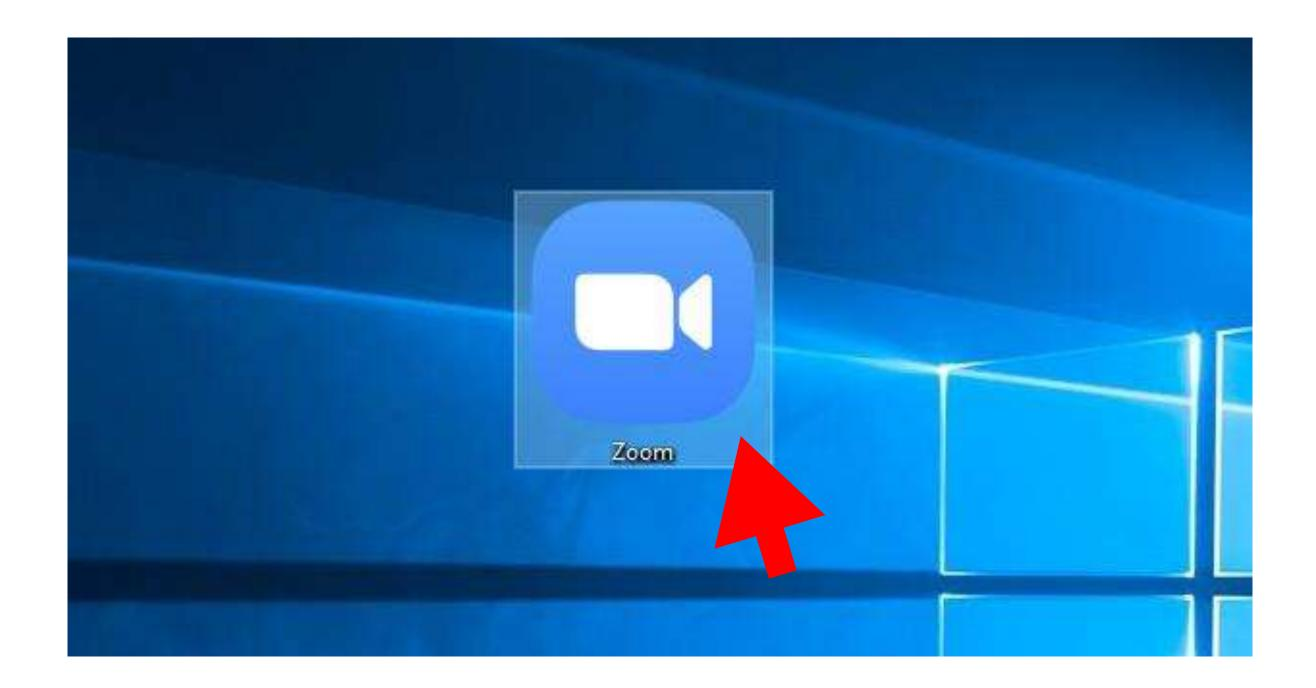
How to Create a Meeting Now



You can create 2 types of meetings:




To start a meeting now, open Zoom.



Sign in.

Zoom Cloud Meetings	ZOOM ~ ca01web.zoom.us		
	Enter your email		
	Enter your pa	issword	Forgot?
		Sign In	
	C) Keep me signe	ed in
		or sign in with	1
	٩	G	G
	SSO	Google	Facebook
< Back			

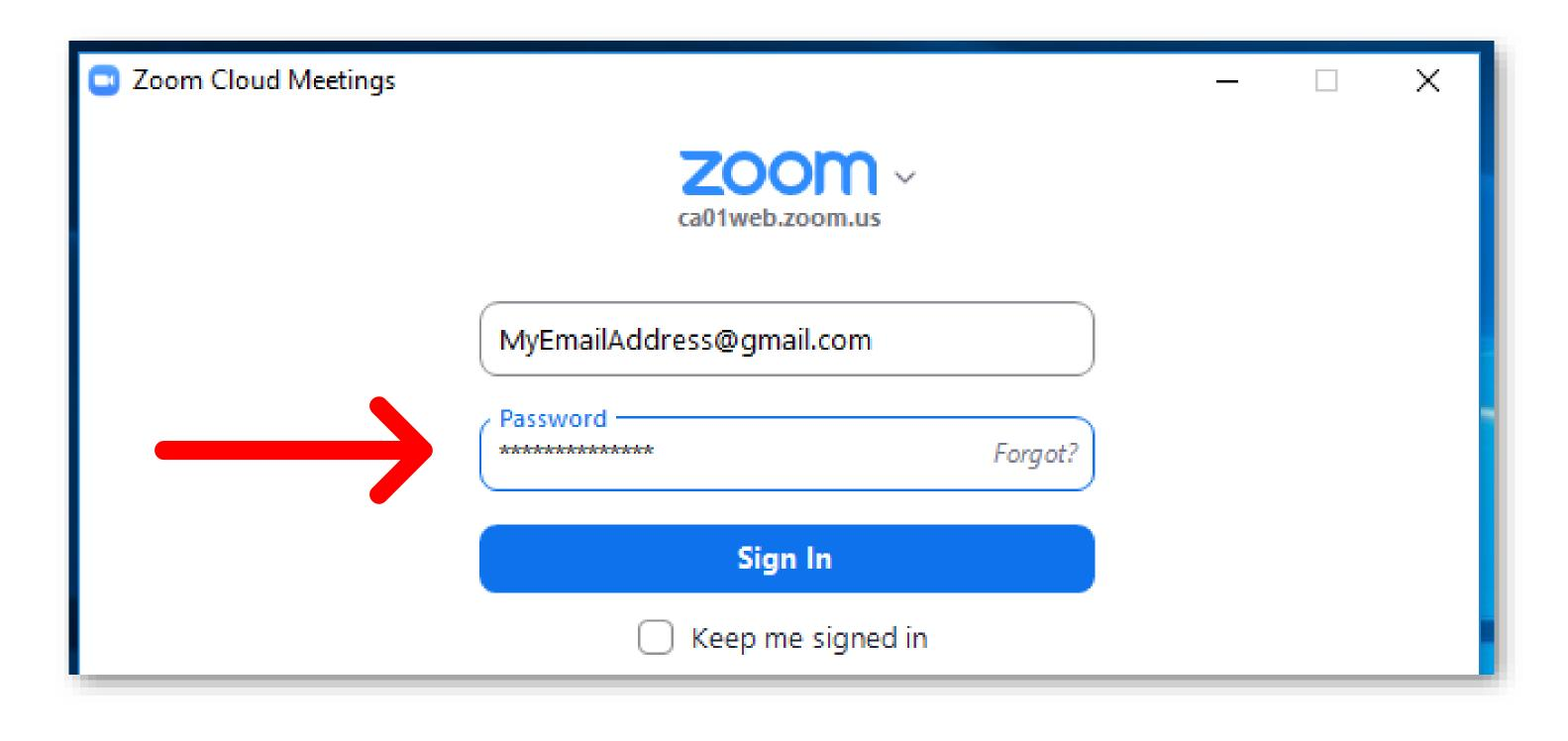
Creating a Zoom Meeting



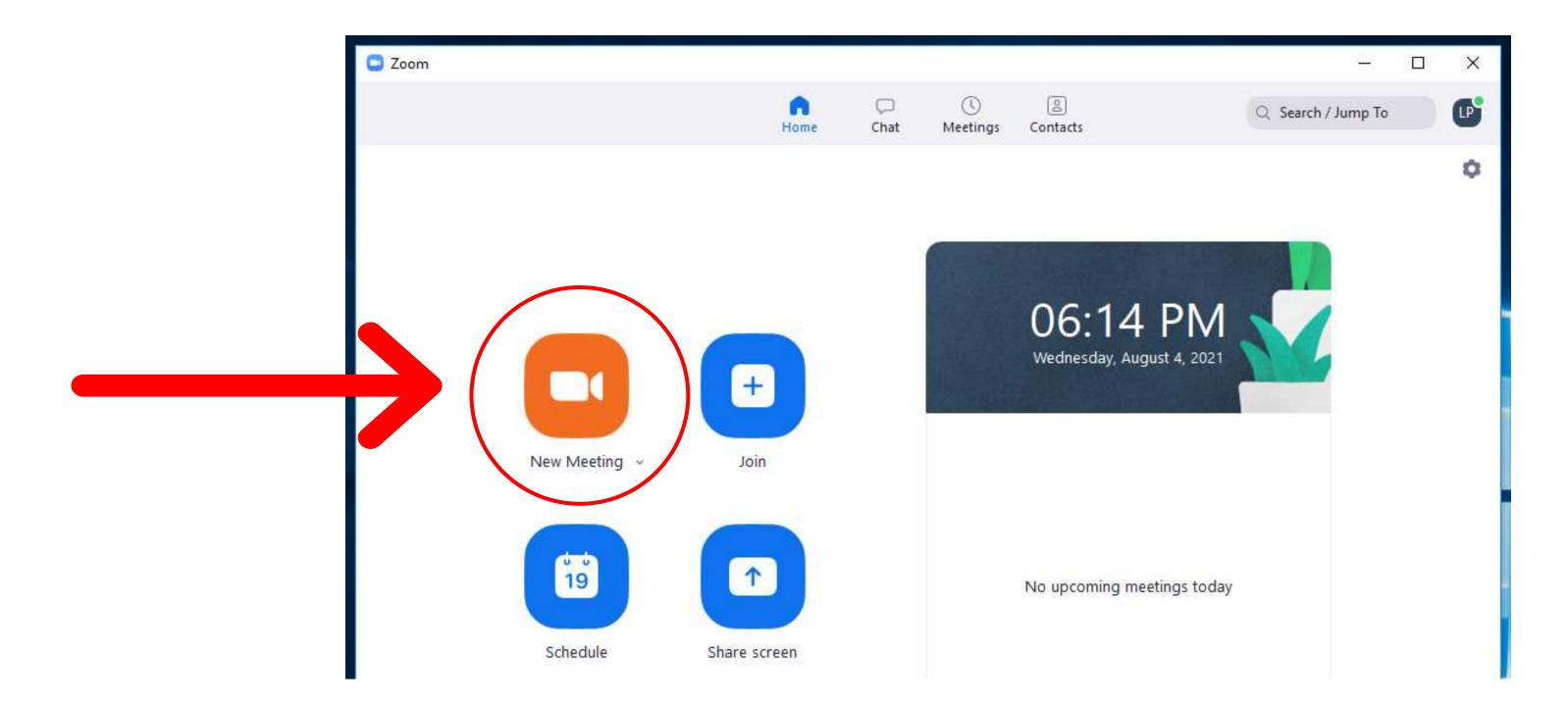
Type your email address.



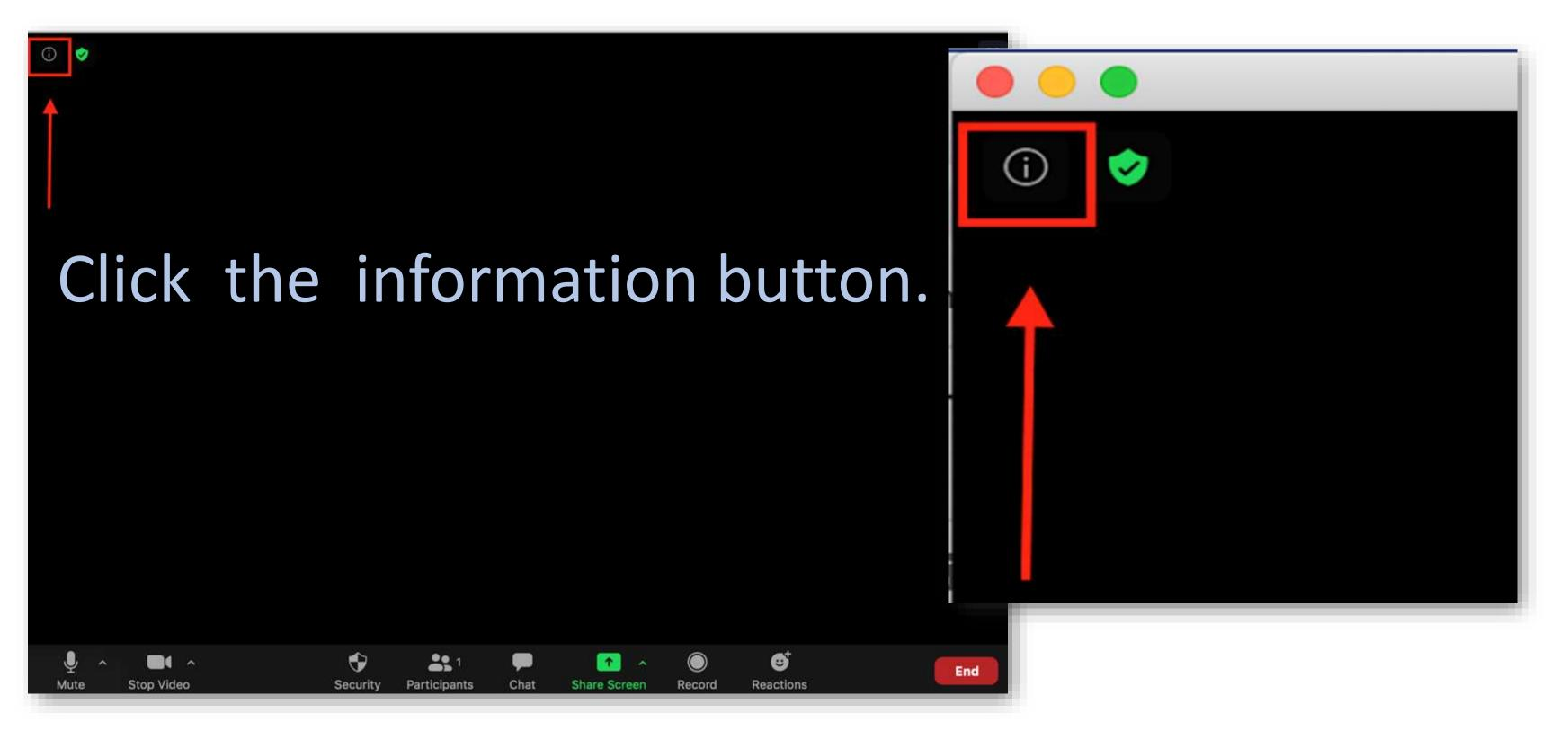
Type your password.



To start a meeting now, click "New Meeting".




In the top left of your screen, you can see an info button. (i)

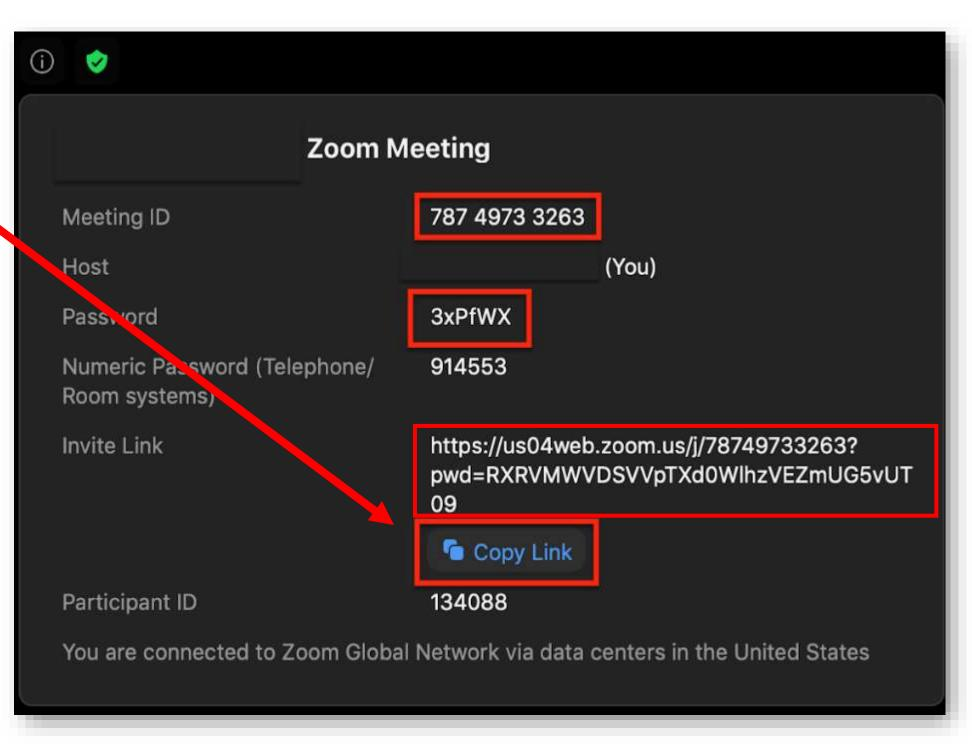


Copy the Zoom link. It will save the:

- Link
- Meeting ID
- Password

Now you can email the link to other people!





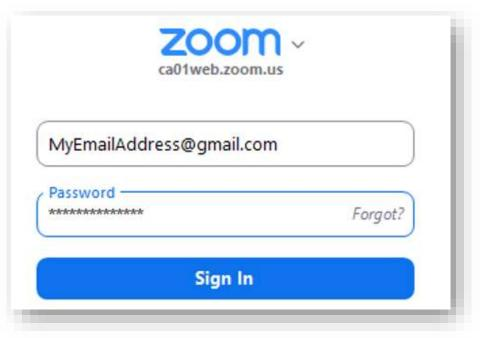
Creating a Zoom Meeting Now: Summary

Download, install and sign into your Zoom account \bullet



Creating a Zoom Meeting



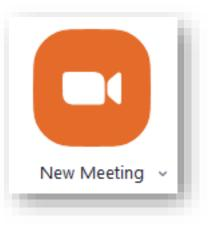




THE UNIVERSITY OF BRITISH COLUMBIA Summary **Department of Emergency Medicine** Faculty of Medicine

Creating a Zoom Meeting Now: Summary


- Download, install and sign into your Zoom account
- **Select New Meeting** \bullet





Creating a Zoom Meeting



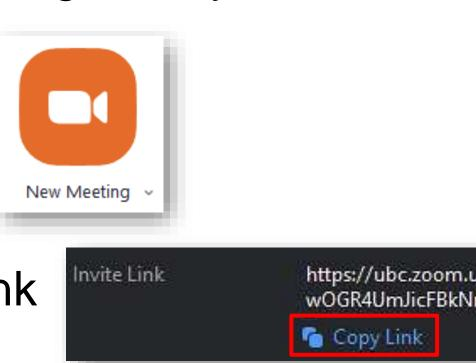




THE UNIVERSITY OF BRITISH COLUMBIA Summary **Department of Emergency Medicine** Faculty of Medicine

Creating a Zoom Meeting Now: Summary

- Download, install and sign into your Zoom account
- **Select New Meeting** \bullet
- Copy your meeting link \bullet





Creating a Zoom Meeting





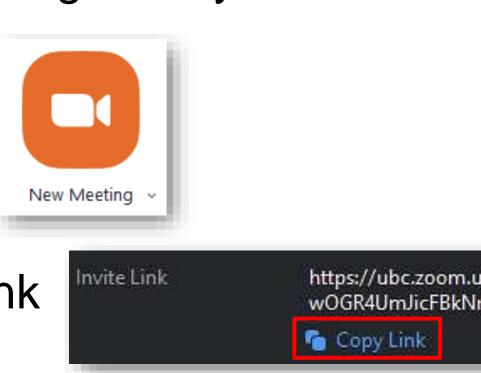
https://ubc.zoom.us/j/62738270612?pwd=Q2M wOGR4UmJicFBkNmN3aWpObzZoUT09



THE UNIVERSITY OF BRITISH COLUMBIA Summary **Department of Emergency Medicine** Faculty of Medicine

Creating a Zoom Meeting Now: Summary

- Download, install and sign into your Zoom account
- **Select New Meeting** \bullet
- Copy your meeting link \bullet



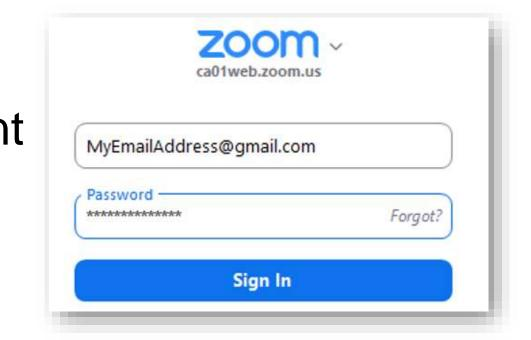
Email the meeting link to other people ullet





Creating a Zoom Meeting





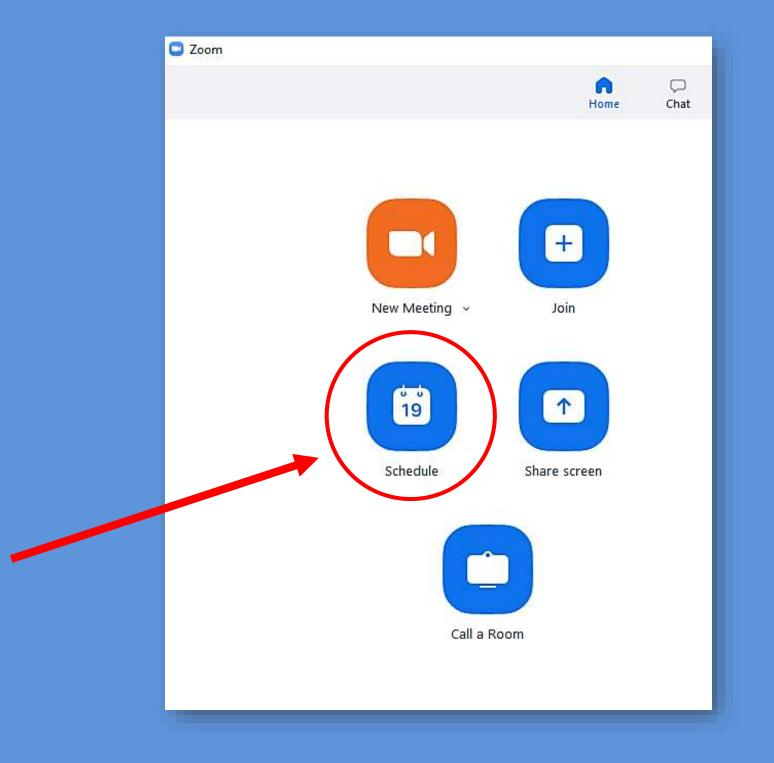
https://ubc.zoom.us/j/62738270612?pwd=Q2M wOGR4UmJicFBkNmN3aWpObzZoUT09






THE UNIVERSITY OF BRITISH COLUMBIA Summary Department of Emergency Medicine Faculty of Medicine

How to Schedule a Meeting for Later



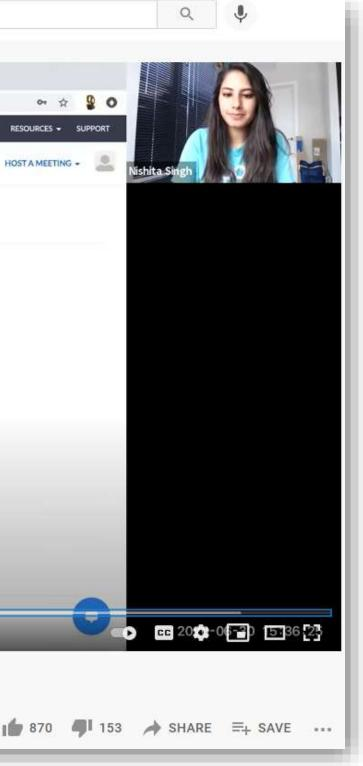


Scheduling a Meeting



Video: How to Schedule a Zoom Meeting

	+			
← → C △ i zoom.us/meeting/sc	hedule			
				REQUEST A DEMO 1.88
ZOOM SOLUTIONS - PLAN	IS & PRICING CONTACT SALES			SCHEDULE A MEETING JOIN A M
Personal Audio Conference	Description (Optional)	Enter your meet	ing description	
Recordings				_A
Settings				
	When	06/30/2020	3:00 v PM v	
ADMIN				
Dashboard	Duration	1 v hr 0) ~ min	
User Management	Time Zone	(GMT-7:00) Paci	fic Time (US and Canada)	
Room Management			20 202 21 COMPLEX PERSON	
Phone System Management		Recurring meet	ing Every day, until Jul 6, 2020, 7 occurren	ce(s)
Account Management		Recurrence	Daily	
> Advanced		Repeat every	1 v day	
		End date	O By 07/06/2020	er 7 v occurrences
Attend Live Training				
Video Tutorials	Registration	Required		
Knowledge Base				
Image: 0.21 / 1:15	Meeting Password	Require meeting	g password 577237	



Open and sign in to Zoom •

MyEmail Address@gmail.	com
Password	
******	Forgot?

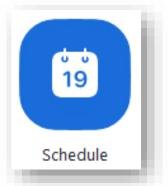


Open and sign in to Zoom lacksquare

VyEmailAddress@	gmail.com
Password	
******	Forgot?

Select on Schedule to create a meeting and set the date and time





- Open and sign in to Zoom \bullet
- Select on Schedule to create a meeting and set the date and time \bullet
- Copy your meeting link \bullet



zoom ca01web.zoom.u

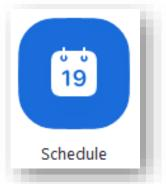
Sign In

Forgot?

MyEmailAddress@gmail.com

Password ************





https://ubc.zoom.us/j/62738270612?pwd=Q2M wOGR4UmJicFBkNmN3aWpObzZoUT09

- Open and sign in to Zoom
- Select on Schedule to create a meeting and set the date and time \bullet
- Copy your meeting link

MyEmailAddress@gmail.com Password ************ Forgot? Sign In

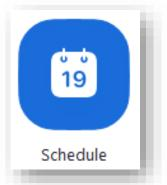
zoom ca01web.zoom.u



Email the meeting link to other people ullet







Summary



What is Zoom?

Installing Zoon

Joining and Leaving

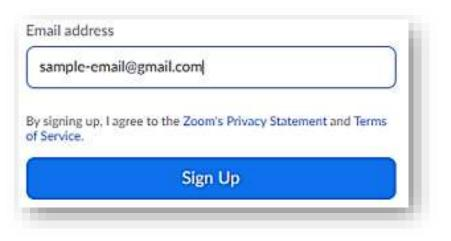
Jo


in Without Installing

We learned :

Creating a Zoom Account

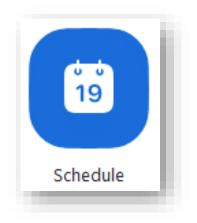
Creating a Meeting Now





Installing Zoom

Scheduling a Meeting for Later




Join Without Installing

We learned :

Creating a Zoom Account

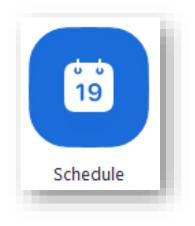
Creating a Meeting Now

sample-o	email@gmail.com	
By signing up	p, I agree to the Zoom's Privacy Statemerit and Terms	
Sign Up		



These skills can be very helpful if you are interested in organizing Zoom meetings. This could include meetings such as a discussion with your caregiver or group calls with friends from a support group.

Scheduling a Meeting for Later



Join Without Installing

Questions?

Here are some examples of Free Resources for Health Management using Zoom:

- iCON chronic disease management Zoom webinars (https://iconproject.org/events/)
 - Visit our website for upcoming events! Past webinar health topics include coping with chronic conditions at home, arthritis and osteoporosis, stroke, cardiovascular disease and diabetes, health eating, and many more!
- Self Management BC virtual programs (<u>https://www.selfmanagementbc.ca/virtualself-</u> managementprograms
 - A series of 6 Zoom workshops on self management topics including chronic conditions, chronic pain, diabetes, and cancer
- Pain BC online pain support and wellness groups (<u>https://painbc.ca/about/programs/pain-</u> support-wellness-groups
 - Zoom support groups hosted by a peer facilitator that support participants in feeling empowered by being in a community of people with a shared experience and provide information and learning about pain and coping
- Family Caregivers of BC virtual support groups (<u>https://www.familycaregiversbc.ca/family-</u> caregiver-support-groups/)
 - Zoom support groups that connect people across BC twice a month around a mutual experience of caregiving for a family member or friend

Sources

- Bernazzani, S. (2020, March 5). Everything You Need to Know About Using Zoom. Retrieved November 20, 2020, • from https://www.owllabs.com/blog/zoom
- Boyarsky, K. (2020) Everything You Need to Know About Hosting Zoom Webinars. OWLLabs. Retrieved ulletNovember 30, 2020 from https://www.owllabs.com/blog/zoom-webinar
- Osborne, C. (2020, May 15). The complete Zoom guide: From basic help to advanced tricks. Retrieved November • 20, 2020, from https://www.zdnet.com/article/zoom-101-a-starter-guide-for-beginners-plus-advanced-tips-and- tricks-for-pros/
- Tillman, M. (Ed.). (2020, November 26). What is Zoom and how does it work? Plus tips and tricks. Retrieved ulletNovember 20, 2020, from https://www.pocket-lint.com/apps/news/151426-what-is-zoom-and-how-does-it-workplus-tips-and-tricks
- Zoom. (2020). Get More Out of Your Zoom Meetings. Retrieved November 30, 2020 from https://zoom.us/features
- Zoom. (n.d.). Upgrade / update to the latest version. Retrieved November 20, 2020, from • https://support.zoom.us/hc/en-us/articles/201362233-Upgrade-update-to-the-latest-version

Image Credit List

- Author unknown. (n.d.). *Zoom Clip Art Video Conferencing*. Retrieved from: • https://www.pinclipart.com/pindetail/ibhxxJb_fa-c-b-zoom-clip-art-video-conferencing/.
- Montgomery, C. (2020.) Zoom call with coffee. Retrieved from: <u>https://unsplash.com/photos/smgTvepind4</u>. ullet
- Sugiharto, I. (2021). [No title]. Retrieved from: <u>https://unsplash.com/photos/Eh1xd5xDE-s.</u>
- Visuals. (2020). Zoom (Video chat). Retrieved from: <u>https://unsplash.com/photos/Y4qzW3Asvql</u>.
- Note: screen captures were provided by Peteherych, L on slides 4-5, 27-33. •
- Note: screen captures were provided by iCON on slides 6-26, 34-43, 45. ullet

Thank you again to :








Faculty of Medicine

Thank you to the BC Ministry of Health Patients as Partners Initiative for their support.



THE UNIVERSITY OF BRITISH COLUMBIA

Department of Emergency Medicine



© 2020 The University of British Columbia.

The work is licensed under Creative Commons Attribution-Non-Commercial-No Derivatives 4.0 International License (<u>http://creativecommons.org/licenses/by-nc-nd/4.0/</u>).

It was created by UBC Digital Emergency Medicine. For permissions to use this work for commercial purposes please contact The University of British Columbia's University-Industry Liaison Office.